## Unzen Volcanic Area UNESCO Global Geopark

Please visit Shimabara, a town of history and natural springs!

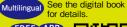
Unzen Volcanic Area UNESCO Global Geopark official character "Geo-kun"

MAPLODE

9 9 9

Guardian of Shimabara Shimabaran

Shimabara Sightseeing Guide book



"Jina-chan" , "Geo-kun' s" sister

0 1



This guidebook includes MAPCODEs that can be used by your car navigation system.

Ariake Ferry for Nagasu Port, Kumamoto Prefecture

> Welcome to Shimabara Ci

> > Onobaru Ruins 25 Exhibition Center Omisaki

aira Por

Located at the center of the Shimabara Peninsula, Shimabara is an idyllic city known for its surrounding volcanoes and long history. There still remains the townscape of an old castle town such as Old Samurai Houses, and the city is blessed with many springs.

# Welcome to Shimabara, an old castle town and the city of water.

Matsuo St The Ariake Sea 16 Ariake-no-mori Flower Park Shimabara City Shimabara Castle/ Reconstruction Memorial Hall Maidake Peak himahara Sta ▲703m Mt. Torikabuto 22 Office 12 13 1 Senbongi Reikvukoen Observatory Shimabara Interchange Shimabara Rapid Boat (To Milke Port) Springs There are 4 Shirachi <sup>Shimabara</sup> 26 Mayuyama Peak Mt. Heisei Shinzan more springs Heisei-Shinzan ake 23 ▲819m (See p.17-18) Kunimi-dake himabara-ko Sta. Nature Center Kvusho Ferry Peak 5 8 Shimabara Port Lava Dome (To Kumamoto Port) ▲1347m Mayuyama ▲1483m Terminal 🔬 Collapse Site Fugen-dake Peak Shimabara ▲1359m Kumamoto Ferry Shimabara-Gaiko Mayuyama Road ▲1333mMyoken-dake Peak (To Kumamoto Port) Interchange **Q** Unzen Ropeway Chichibugaura Park **Onokoba Sand Arrestation** And Future Museum <sup>27</sup> "Samurai Blue" Ryoma Statue Ø Jodake Peak Former Onokoba Elementary School Building ▲1142m Gamadas Dome Nita-toge (Mt. Unzen Volcano Museum) Second Observatory oadside Station "Mizunashi Honiin Fukae" Shimabara Municipal Mudflow-destroyed Houses Astroturf Ground

Preservation Park



have any Parking



## [Shimabara Castle] DEKAKE NAVI

Shimabara Castle was built by Matsukura Bungo-no-kami Shigemasa, it took seven years to construct and was completed in 1624. The reconstructed keep of the castle was converted into a museum and historic artifacts related to local Christians, and other documents on local history and folklore are exhibited. In the area around the castle, you can also see a display of Christian gravestones, as well as the statue of Amakusa Shiro, created by the master sculptor Kitamura Seibo.

Address: Jonai 1-1183-1, Shimabara City Phone: 0957-62-4766 Admission Fee: Adults: ¥550, children: ¥280 \* Groups of 15 or more: ¥440 \* Common Admission Fee for the Castle Keep, Seibo Memorial Hall, Sightseeing Revival Hall Opening hours: 9:00-17:30 (Please enter before 17:00) Closed: Dec 29 and 30 Access: Approx. 5 min. on foot from Shimabara Sta. Parking: Cars: ¥330, small buses: ¥550, large buses: ¥1,100

173 719 682

3

"An Elephant and Europeans'

## **Romantic memories** from the old days

## Museum of Christian History

Christian Artifacts (1st Floor) Many important historical items from the Shimabara Rebellion are exhibited.

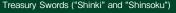
#### Items related to the History of Shimabara (2nd Floor)

"Shinki" and "Shinsoku", the two swords treasured by the Matsudaira Family are exhibited (only during a limited period in and around January). Visitors can also see various documents and artifacts related to the feudal lords of Shimabara and Shimabara Castle.

Exhibits in the Folklore History (3rd Floor) Many items which were used in the daily lives of ordinary people in the old days are exhibited.









## Seibo Memorial Gallery

A Gallery Exhibiting the Works of a Master Sculptor born in Shimabara

This gallery was built to celebrate the 88th birthday of Seibo Kitamura. Kitamura, who was born and bred in Shimabara, was one of Japan's greatest sculptors and awarded the Order of Culture. This unique gallery exhibits around 60 of his masterpieces.

Amakusa Shiro



#### The Keep and the Observatory (5th floor)

You can have a 360-degree view of the historic landscape of Shimabara! You can see the entire city and Mt. Mayuyama. You can also see the mountains in Kumamoto over the sea.

#### 1 Folklore Handicrafts Museum

Tools used in the old days are exhibited. The museum exhibits a variety of folk handicrafts from the old davs.



Prototype of the Statue of Peace


You can learn all about the must-see sightseeing spots and culture and the history behind them!

#### Sightseeing Revival Hall (On the site of Shimabara Castle)

We will welcome your visit!

Here you can learn about the process of volcanic activities of Unzen as well as must-see sightseeing spots and the culture and history behind them through a wide variety of videos and documents. A short film about the process of volcanic activity is shown on a 200-inch wide screen (15 min.). The capacity is 120 people.





# The History of Old Samurai Houses (in Teppo-machi)

When Shimabara Castle was constructed, the Houses for lower-ranking samurais who received 70 koku in salary were built in the area west of the Castle's outer wall. Many of these samurais were foot soldiers who mainly used guns. This is why the area was named Teppo-machi (gun town). Abundant spring water runs through the waterway in the center of the street. This waterway was conserved by residents as a source of water for daily use.

Address: Shitanocho, Shimabara City Phone: 0957-63-1087 Admission Fee: Free of charge Opening hours: 9:00-17:00 Closed: None Access: Approx. 10 min. on foot from Shimabara Sta. Parking: Free of charge (for 40 cars)



## 2 Shinozuka House

The Masters of the Shinozuka Family inherited the name of Junemon. Their ancestors were originally from Fukouzu, Mikawa (present-day Aichi Prefecture). Until the early Meiji period the family continued to the 11th generation. Their Master received the salary of 8-13 koku (an amount able to sustain one person a year) for two people. They mainly worked as secretaries or magistrates.

ML 173 748 623\*36

173 748 506\*28




2 Yamamoto House

Sagozaemon, the founder of the Yamamoto Family, served the Matsudaira Family from the era of Matsudaira Tadatoshi (the Lord of Yoshida Castle) in Mikawa (present-day Aichi Prefecture), the father of Matsudaira Tadafusa. When the 6th lord, Tadahiro, was moved to another domain in 1749 and then to Shimabara in 1774, the Yamamoto Family accompanied him. The Yamamoto Family continued to serve 13 lords of the Matsudaira Family until the end of the Edo period.

## 2 Torita House

The Torita Family is a very old family that goes back to the early days of the Matsudaira Family. The Torita Family moved to Shimabara in 1669. This residence was built in a residential area for middle-to-lower ranking samurais. The area is divided into around 300 m sites. Each family planted fruit trees such as loquat, persimmon and citrus trees in their gardens.



Geopark is a nature park where visitors can learn and realize in an entertaining way how the beautiful natural landscape was created. Here you can experience and study the landscape that has significant research value, and how the Earth was created, as well as the culture, history and foods of the people of the area. Use all of your senses to feel everything that Geopark offers: enjoy the scenic beauty, listen to the twittering birds, smell the air of the land. feel the soil and stones and taste the local cuisine.

You can clearly see the lava dome!



Educational, Scientific and • UNESCO Cultural Organization • Global Geopark


United Nations . Unzen Volcanic Area

#### **3** Gamadas Dome (Mt. Unzen Volcano Museum)

In this spacious exhibition hall, you can learn in an entertaining way In this spacious exhibition nail, you can learn in an entertaining way everything about volcanos. Not only observing volcanoes or joining in activities, here you can experience a whole range of entertainment, learning and relaxation. You can learn all about what happened from November 1990, when volcanic activity on Fugendake Peak of Mt. Unzen first started till May 1996, when the volcanic activity finally ceased. You can also learn what impact this volcanic activity had. The exhibition shows the great power of pattrea and the wirdem of the people who forced it. nature and the wisdom of the people who faced it.

Address: Heisei-machi 1-1, Shimabara City Phone: 0957-65-5555 Admission fee: Adults: ¥1,000, Junior and senior high school students: ¥700 Elementary school pupils: ¥500 Opening hours: 9:00-18:00 (Please enter before 17:00) Access: 15 min. by car from Shimabara Sta. Holiday: None Parking: Free-of-charge (Cars: 400 Busses: 20)

7



## 4 Heisei-Shinzan Nature Center

Heisei Shinzan Nature Center is at the very foot of Mt. Heisei Shinzan, on the Taruki Plateau, only 2.5 km away from the summit of the mountain. From 1990, the Taruki Plateau was directly hit by pyroclastic flows caused by the volcanic activity of Fugendake Peak and devastating damage was caused. However, the plateau has amazingly revived. Today, visitors to the center can observe and study how the plateau has revived, and wild plants, birds and insects have returned.

Address: Minami Senbongi-machi kou 2683, Shimabara City Phone: 0957-63-6752 Admission fee: Free of charge Opening hours: 9:00-17:00 Access: 10 min. by car from Shimabara Sta. Closed: Tuesdays, Dec 31, Jan 1 Parking: Free of charge (cars: 28, buses: 5)



## The Volcano DEKAKE

You can realize the heartbeat of the Earth through the remnants of the disaster caused by the Heisei Eruption over five years from 1990.

### Mt. Heisei Shinzan

The volcanic activity devastated the Shimabara Peninsula, especially Shimabara City and former Fukae-machi. The main factors that caused damage were pyroclastic flows and mudflows, which were caused by accumulated volcanic ash, brought down by flash floods triggered by torrential rain. The Mizunashi River and the Senbongi Area, to where these pyroclastic flows and mudflows ran, were heavily damaged. While the volcanic activity continued, there was a fear of the partial collapse of Mayuyama (This was the cause of the disaster in 1792). However this time, Mayuyama protected the downtown area of Shimabara City from pyroclastic flows.

pyroclastic flows.

ML 173 654 371\*36





## 6 Shimabara Mayuyama Road

Shimabara Mayuyama Road opened in March 2000. It is an 8 km-long prefectural road that bypasses Mayuyama in the west of Shimabara City and leads to National Route 57. The road runs very close to Mt. Heisei Shinzan

Along the road there is the Heisei Shinzan Observatory Park, from where you can view the dramatic landscape created by the dynamic power of nature such as pyroclastic flows and mudflows as well as huge sand control dams.







## The Collapse of Mayuyama

On 21 May 1792, Mayuyama in the west of the castle town of Shimabara began collapsing, triggered by an earthquake that occurred directly beneath the region. The debris from the collapsed mountain rushed into the Ariake Sea, causing a huge tsunami over ten meters high. At the same time the debris reclaimed part of the sea and created a unique landscape called "Nagare yama".

"Nagare-yama" (floating mountains). [The best view spots] Heisei-Shinzan Panoramic View Park, Nita Danchi Daiichi Park, Chichibugaura Park, etc.



#### <sup>SHIMABARA</sup> ODEKAKE NAVI 5 [Hot Springs]

Shimabara Hot Spring water is neutral and gentle to the skin. It has benefits for cuts, burns, and chronic dermatitis. The water is fit for drinking and has benefits for chronic gastric diseases, diabetes, gout and liver ailments. There are seven spring water drinking corners in Shimabara City. Why not try an easier way to enjoy hot springs as well?



The outdoor footbath with abundant hot spring water is the best place to communicate with people

#### **13** Yutorogi Footbath/Sengen Park Footbath

The water in these footbaths is 100% hot spring water from the Shimabara Hot Spring. Available 24 hours a day. They are popular as a place to relax.

Address: Yutorogi Footbath: Hori-machi, Shimabara City Sengen Park Footbath: Minato-machi, Shimabara City Access: 15 min. on foot from Shimabara Stal. /1 min. on foot from Shimabara Port Terminal Fee: Free of charge Opening hours: 24 hours a day Parking: Please use a nearby parking lot.







#### Spring Water Drinking Corner/ Drinking Hot Spring Water

There are seven spring water drinking corners in the city, and anyone can freely drink spring water. The water is effective against chronic gastric diseases, diabetes, gout, liver ailments, gastric and duodenal ulcers, and reflux esophagitis.(See also Pages 17-18.)

Locations: Sengen Park, Yutorogi-no-yu (next to the footbath), in front of the head office of Shimatetsu, Shimwa Bank, Hirobaba Bus Stop, next to WILL BE shopping mall, Shimabara City Office Fee: Free of charge Parking: Please use a nearby parking lot.





## 10 Yutorogi-no-yu 123 456 789\*01

This hot spring facility is located at the center of the shopping district of the city. You can enjoy a wide variety of baths, from spacious baths using 100% hot spring water to medicinal herb baths, cold water baths and saunas.

Address: Hori-machi 171-3, Shimabara City Phone: 0957-63-1126 Fee: General: ¥530, people over 70 years old and people with disabilities: ¥320, elementary school pupils or younger children: ¥270 (free of charge for children under 3 years old) Opening hours: 10:00-21:00 Closed: Wednesdays Access: 10 min. on foot from Shimabara Sta. Parking: Available (cars: 35, buses: 3); 2 hours free, then ¥100 per car or ¥510 per bus for each additional hour

There are also hot spring facilities without accommodation!!

#### Hot spring facilities welcoming day visitors [Fee: ¥320-¥1,000]

Vutorogi-no-yu Hotel Nampuro Inn Kaiboso HOTEL Seaside Shimabara Shinyama Hot Spring Ue-no-yu Ariake Welfare Center "Bijin-no-yu"





Shimabara City has been called "the City of Water" from a long time ago, for its abundant springs. Shimabara Springs were designated by the Ministry of the Environment as one of the "100 Best Waters in Japan." There are approximately 70 springs in the city. There is no other place where you can find springs with such abundant water flow even in the downtown area, such as at the corner of the shopping arcade.

#### Selected as one of "Japan's Best 100 Waters" Shimabara, the City of Water

## 11 The Town of Swimming Carp

Colorful carp can be seen swimming in the waterway of clear spring water. The carp are kept by the people in the community, and delight the eyes of visitors. This is one of the must-see spots of Shimabara, the City of Water. MC 173 719 771\*63

Address: Shin-machi 2 chome, Shimabara City Parking: Please use a nearby parking lot Access: Approx. 7 min. on foot from Shimabara Sta.





## 13 Shimeiso

This is one of the most well-known "water villas" in Shimabara. There are three ponds of different sizes. From the bottom of these ponds, 3.000 tons of water springs up every day. In this relaxing space, you can enjoy the serene and a little bit nostalgic atmosphere, forgetting the passing of time.

#### mt 173 719 594\*47

Ginsui

Address: Shin-machi 2-125, Shimabara City Phone: 0957-63-1121 Fee: Adults: ¥310, children: ¥150 Opening hours: 9:00-18:00 Closed: None Access: 7 min. on foot from Shimabara Sta. Parking: Please use a nearby parking lot







**MI** 173 719 682\*28

### Seiryutei

This place serves as a base for local sightseeing, and offers exhibits of special quality Shimabara products as well as tourist information. There are also colorful carps swimming leisurely in the on-site pond that is sourced from abundant spring water.



## 14 Shimabara Yusuikan

This is a free-of-charge resting You can experience a cooking of kouse at "The Town of Kanzarashi, a specialty sweet of Swimming Carp," one of the Shimabara.

most well-known springs in Shimabara. At this relaxation space, you can calm yourself while listening to the murmuring sound of spring water.

173 719 682\*28

Address: Shin-machi 2-122, Shimabara City Phone: 0957-63-1111 Fee: Free of charge \*Kanzarashi cooking activity is charged Opening hours: 9:00-18:00 Closed: None Access: 7 min. on foot from Shimabara Sta. Parking: Please use a nearby parking lot

The washing place of the Hamanokawa Spring is divided into four sections, and there are rules of what to wash at which section in what order

#### ML 415 390 037\*28

Ginsui, the sweets shop that originated Kanzarashi, a specialty sweet of Shimabara, was reopened at its original location next to the Hamanokawa Spring in August 2016. This renowned shop has long been loved by local people, and also had many loyal fans among celebrities.

ioyama 2-chome, Shimabara City Phone: 0957-63-4610 Local specialty products are available for purchase from 10:00 to 17:00. iin. on foot from Shimabara Funatsu Sta. Parking: Available



Nature of Shimabara

Please enjoy the scenic beauty of nature surrounding Shimabara created by majestic mountains and clear spring water.

#### 16 Ariake-no-mori Flower Park m 173 861 689\*74

In this 35,000m<sup>2</sup> park at the foot of Maidake Peak, you can enjoy beautiful flowers for each season.

Address: Ariake-cho Yue otsu 2524-607. Shimabara City Phone: 0957-68-5252 Opening hours: 9:00-17:00 Access: 15 min. by car from Ariake Yue Sta. Parking: Free of charge (for 150 cars)

#### 18 Hyotan-ike Park 🚾 173 658 416\*41



There is an artificial pond built using the undulating landscape caused by the collapse of Mayuyama Peak. From here you can clearly see the mountain wall created by the collapse of Mayuyama.

Address: Minamishimokawa-machi, Shimabara City Access: 5 min. by car from Shimabara-ko Sta. Parking: Free of charge (for 100 cars)

#### 20 Chichibugaura Park 🕅 415 300 395\*47



The collapse of Mayuyama Peak led to the erosion of an islet in the Ariake Sea by sea water. Here visitors can view the cross-section of the inside of the mountain.

Address: Chichibugaura-machi, Shimabara City Access: 5 min. by car from Shimabara-ko Sta. Parking: Free of charge

#### 22 Shimabara Hibaruyama flower park mt 173 746 091\*33



Enjoy beautiful poppies, cherry blossoms, rape blossoms, moss phlox in spring and cosmos and sunflowers in the fall.

Address: Kamiorihashi-machi, Shimabara City Phone: 0957-62-3986 Open: 9:00-17:00 Access: 10 min. by car from Shimabara Sta. Parking: Free of charge






A walking trail leads from the hillside to the top of Maidake Peak. This trail consists of 8,888 steps made of timber from forest thinning. The view from the top of the mountain is superb.

Address: Ariake-cho Omisaki bo 5580-2. Shimabara City Phone: 0957-68-8888 Access: 15 min. by car from Ariake Yue Sta.

Parking: Free of charge

#### 19 Senbongi Observatory m 173 684 831\*14

#### From this observatory.



Address: Minamisenbongi-machi, Shimabara City Access: 15 min. by car from Shimabara Sta. Parking: Free of charge

#### 21 Shirachi Lake ML 173 719 189\*82

#### This lake was created as a result of the collapse

of Mayuyama Peak. Approximately 40,000 tons of water a day still gush out from the bottom of the lake.

Address: Shirachi-machi, Shimabara City Phone: 0957-63-1111 Access: 20 min. on foot from Shimabara Sta. Parking: Please use a nearby parking lot

#### 23 Mayuyama Memorial Park M 173 688 548\*28

This memorial park was built to pray for the victims of the volcanic eruption in 1792 and the successful control of volcanic activity of Mayuyama Peak. The park is well known for its beautiful cherry blossoms.

Address: Uenohara 3. Shimabara City Phone: 0957-63-1111 Access: 10 min. by car from Shimabara Sta. Parking: Free of charge (for 50 cars)

## 24 Former Shimabara Domain III 173 717 796\*82

This is the remains of the Shimabara Domain's medical herb garden built in the Edo period. It is designated as a national historic site.

Address: Kovama-machi 4703, Shimabara City Opening hours: 9:30-16:30 Access: 10 min. by car from Shimabara Sta. Parking: For 11 cars

#### Onobaru Ruins Exhibition Center MC 325 055 <u>321\*25</u>



to visit us!

The Onobaru Ruins are one of the most important archaeological sites in Shimabara from the late Jomon period to the Ancient Era. At this exhibition center, the remains of the building structure and clav pots uncovered at the Onobaru site are exhibited.

Address: Ariake-cho Omisaki bo 1382 Phone: 0957-68-5800 Opening hours: 9:00-17:00 Access: 15 min. on foot from Omisaki Sta. Parking: Free of charge



The building of Otemon Police Don't hesitate Box was converted into a tourist information center. Voluntary guides at Otemonban will show you around the castle town district and accompany you on a tour to see the volcano.

#### 



#### Sakamoto Ryoma Nagasaki Landing Point 26 ML 415 360 605\*06

Early in the morning of 22nd February 1864. Katsu Kaishu and Sakamoto Ryoma placed their first step in Shimabara on the stone stairs of Shimabara Port. Shimabara-Naiko has long been used as a ship

Please experience what

remains of the long

history of the serene

town of Shimabara.



Ryoma's Landing Point

harbor. Especially during the Meiji period, the harbor flourished as a shipment port where coal from the Miike coal mine was loaded. There still remain the remnants of stone guay walls and white-wall storehouses that remind you of the old days.



## Monument of Ryoma's Arrival Point

Address: Minatoshinchi-machi 451, Shimabara City Access: 3 min. on foot from Shimabara Funatsu Sta. Parking: Not available

## 27 Samurai Blue Ryoma Statue 15 240 696\*88

This huge statue of Sakamoto Ryoma is 10 meters in height and 3.5 tons in weight. It was first located at the National Yoyogi Stadium in Tokyo, and encouraged the Japan 2010 Succor World Cup national team. In October 2010, the statue was presented to Shimabara City.

Address: Heisei-machi 2-1, Shimabara City Phone: 0957-63-7965 Opening hours: 9:00-22:00 Access: 20 min. by car from Shimabara Sta. Parking: Free of charge (for 500 cars)

Address: Imagawa-machi 1850-2, Shimabara City Phone: 0957-63-3899 Fee: 1 guide per day: ¥1,500 Access: 5 min. on foot from Shimabara Sta. Parking: Please use a nearby parking lot.







For details, see Page 6. 1 Shimabara Castle 60 Shimabara Sightseeing tour 2 Moritake Shopping Street min. 6 sound of a stream is **3** Old Samurai Houses Visiting the easy on the ear. Waterway Approx. 5 min. on foot Approx. 5 min. on foot 1. 117 Parapara A waterway runs down the center Matsudaira Collection 30 5 2 Jishoro of the road in the Old Samurai (Shimabara Library) Old Castle Town Area Houses area. The waterway has Approx. 5 min. on foot Approx. 5 min. on foot been strictly controlled as a ML 173 749 162\*03 source of water for daily use. **3** Old Samurai Houses Waterway Matsudaira Collection 10 4 Old Samurai Houses 40 This tour visits historic spots where you can feel During the Shimabara Water (Shimabara Library) the tradition and atmosphere of Shimabara as a castle town Festival, bamboo lanterns are The site of the residence of Matsudaira Kageyu, the chief minister of the Shimabara Domain, is currently used by the Shimabara Library. On the Second Floor, there is the "Matsudaira Collection" Approx. 5 min. on foot hung and lit along either side of hours- Means of transportation: On foot the waterway. l feel as if we have MI 173 748 654\*03 consisting of important classical documents from the Shimabara time-travelled back Domain. The collection includes approximately 10,000 books and to the Edo period! Works by documents. Many of these are very important historical materials and draw the attention of researchers from around the country. Seibo Kitamura The castle i Non-researchers can also make use of this collection. built in the style of the Azuchi-Mo 2 Jishoro 🔼 Old Samurai The oldest pping street on Houses This bronze time bell was made in 1675 and loved Three Houses by people living in the (Yamamoto House, town around Shimabara Sinozuka House Castle. However, the bell and Torita House) was donated to the <mark>173 749 348\*22 🕫 🕫 🕫 🕫 🕫 🕫 🕫 🕫 🕫 🕫 🕫 🕫</mark> are open to public, government for the free of charge. 1 Shimabara Castle **173** 749 280\*66 war effort during 6 Moritake Shopping Street Visitors can glimpse World War II. There are many old townhouses on either side of this shopping street full of nostalgic atmosphere. You can stroll In the keep of the castle, historic artifacts related to Christians and The bell was reconstructed into the lives of the other documents on the local history and folklore are exhibited. in 1980. samurai families in For details, see Page 6. There is also the Seibo Memorial Gallery that exhibits the works of the street, appreciating the street lamps and information boards with the motif of Dosojin (roadside gods). the old days. Seibo Kitamura, a renowned sculptor born and bred in Shimabara **M** 173 749 481\*22 ML 173 748 654\*03 as well as a Sightseeing Revival Hall on the site of the castle. 173 654 484 You can see the remnants Mt. Unzen Disaster 60 of the disaster caused Shimabara Hibaruyama (30) 6 by the volcanic eruption Aemorial Hall lower park of the Fugendake Peak of Mt. Unzen.

Approx. 10 min. by car

Approx, 5 min, by car

Senbongi Observatory

Heisei-Shinzan Nature Center

15

**30** 

4



you can realize the power and energy of nature.

hours- Means of transportation: by car mulation o

> the dynamic vroclastic flows!

## **115 240 761\*60**

### Mt. Unzen Volcano Museum

This is an interactive museum where visitors can learn about volcanoes. There are simulations of the Heisei Eruption and pyroclastic flows as well as an interactive exhibition to learn about the coexistence of volcanoes and people living in this area.

#### 2 **Pyroclastic Flow** ML 173 569 258\*60 **Farthest Reach Point**

Approx, 15 min, by car

Farthest Reach Point min.

Approx. 10 min. by car

Approx, 5 min, by car

15

15

min.

Pyroclastic Flow

Mayuyama Collapse Site

A Monument to

opreciate the efforts of

he Self-defense Force

vas erected here

The Farthest Point to where the pyroclastic flow caused by the collapse of the lava dome was shown. This point is located in the Fukae Sakura Park.

as a result of the collapse of Mayuyama caused by the great earthquake in the final phase of the volcanic activity in 1792. You can see these islets from here. At the very foot of

Mayuyama Collapse Site

(Nita Danchi Daiichi Park)

Small islets in the Ariake Sea were created

#### 💶 Heisei Shinzan Nature Center

From here, located at the very foot of Mt. Heisei Shinzan (only 2.5 km away from the summit), visitors can enjoy a dramatic view of the mountain. Visitors can also observe how plants have spread again after the volcanic eruption.

For details, see Page 8. ML 173 654 845\*88





Senbongi

the disaster.

Mt. Heisei Shinzan

Observatory

This observatory is located in the area

devastatingly damaged by the pyroclastic

flows. From here, visitors can view the

houses destroyed by the pyroclastic

flows and pyroclastic rocks left after

Locals worked as volunteers to restore this area after a volcanic eruption. It's covered with a variety of flowers in spring and fall.







This dish contains more than a dozen ingredients such as seafood and fresh vegetables. This is a traditional local specialty dish that dates from the Shimabara Rebellion.

Contact: Phone: 0957-62-3986

noodle with

i new texture

Sweet potato For your lunch/dinner

## Rokube

This, short and fine noodle with an elastic texture is made with sweet potato powder.

soothingly

mild tasting

soup

Contact: Phone: 0957-62-3986

#### For your lunch/dinner

#### Shimabara Hand-made So men Nood

This traditional-tasting noodle made with traditional techniques is firm but goes down very well.

Contact: Phone: 0957-62-3986

The rich-textured brown meat is very tasty!

The origin of Guzoni Amakusa Shiro, who took refuge in Hara Castle during the Shimabara Rebellion, ordered farmers to store mochi. It is said that the Guzoni originated from the dish made with stored mochi Contact: Phone: 0957-62-3986 and various ingredients.

These are shimabatefs specialty dishesil Gourmet **Information** 

> There are many dishes and sweets that are produced only in Shimabara, a historic town surrounded by abundant nature. Visit Shimabara, taste delicious local foods, and take, them home as a souvenir.

want to eat it //

-know

ant to give it



## As a souvenir Cherry beans, candied zabon, and candied orange

Cherry beans are a simple snack of fried broad beans. Candied zabon and Ikiriki orange are also typical souvenirs from Shimabara. These are ideal accompaniments for Japanese tea.



What is "ganba"? In Shimabara people call puffer fish "ganba" meaning "the fish you want to eat even if you have

Boiled Ganba

This fish with

lastic texture is

irresistibly tasty!

Try this fish dipped in an original sauce (made with pickled apricot, soy sauce, sake and vinegar) and momijioroshi (grated daikon and chili). This fish with elastic texture is irresistibly tasty!

Mildly sweet and refreshir

to prepare a gan (coffin) first."

What's

For teatime

## Kanzarashi

Small rice-flour dumplings are cooled with Shimabara spring water and a special syrup is added.Shimabaran's favorite.

Contact: Phone: 0957-62-3986

As a souvenir **Kurobo** 

Crispy outside and soft inside.

This soft sponge cake is coated with mineral-rich brown sugar.

Contact: Phone: 0957-62-3986

## Gift from Shimabara





Visit the website and browse the

Indant informa

The website "Shimabara Shinsen Gokan (fresh on five se 26 introduces specialty products of Shimabara C



Very tasty noodle

with a firm but

smooth texture!

## Ariake gane (crab)

This is a type of blue crab called "Ariake gane" in Shimabara. These crabs are one of the specialty products of the sea surrounding the Shimabara Peninsula.

Contact: Ariake Fishery Association Phone: 0957-68-0503



Old Samurai Houses Rest House Opening hours: 9:00-17:30 Closed: None	ie) 💙	Closed: Thursdays	00-14:00/17:00-21:00	Opening ho Closed: Irre Parking: For	ours: 10:00-22:	:00 .0957-62-631
Parking: For 15 cars TEL.0957-63- Shokujidokoro Nakanc Opening hours: 11:00-14:00/17:00- Closed: Thursdays Parking: For 4 cars TEL.0957-62-	-22:30	Parking: For 6 cars <b>Kerun</b> Opening hours: 9:00 Closed: Irregular Parking: For 12 cars	TEL.0957-62-3323	18 Funato	0-ichiba T	ottotto 🧕
Aoi Rihatsukan and Studio Momo Opening hours: 10:30-18:00 (Monday: Closed: Irregular Parking: For 4 cars TEL.0957-64-	17:00)	Opening hours: 10:0	va Shin-machi (3) (2) 00-19:00 TEL.0957-62-3775	Closed Wer	ours: 11:00-14:	
Nakaya Opening hours: 10:00-17:30 Closed: Irregular Parking: for 3 cars TEL.0957-62-		Opening hours: 11:0 Closed: None Parking: For 20 cars	() 00-21:00 TEL.0957-64-2795	the second se	ara-zushi ours: 10:00-22: gular 5 cars TEL	
Shimabara Castle (Castle Teahouse) Opening hours: 9:00-17:30 Closed: None Parking: Available TEL.0957-63-		(Sushi & Guzoni I Edoshin Opening hours: 11:0 Closed: Irregular Parking: For 3 cars	(悪見)		yoshi Sh gular 13 cars TEL	
Sabou & Gallery Hayamegawa Dpening hours: 11:00-18:00 (LO.12 Closed: Wednesdays and 3rd Thur Parking: For 4 cars TEL.0957-62-	7:30) rsdays	Opening hours: 10:3 Closed: Tuesdays Parking: For 10 cars	30-23:00 TEL.0957-62-2421			
Ganso Himematsuya Honten Opening hours: 11:00-18:00 (LO.12 Closed: 2nd Tuesday Parking: For 50 cars TEL.0957-63-	7:30)	Dening hours: 12:0 Closed: None Parking: For 5 cars	iki-oriori () 00-14:30/18:00-23:00 TEL.0957-63-7070			
Opening hours: 11:00-18:00 (LO.17 Closed: 2nd Tuesday	7:30) -7272 (i <b>寒</b> 6:30)	Opening hours: 12:0 Closed: None	00-14:30/18:00-23:00 TEL.0957-63-7070			
Opening hours: 11:00-18:00 (LO.17 Closed: 2nd Tuesday arking: For 50 cars TEL0957-63- Shimabara Mizuyashik Opening hours: 11:00-17:00 (LO.16 Closed: Irregular Parking: Not available TEL0957-62-	7:30) -7272 (i <b>寒</b> 6:30)	Opening hours: 12:0 Closed: None Parking: For 5 cars Opening hours: 11:0 Closed: Irregular Parking: For 12 cars	D0-14:30/18:00-23:00 TEL.0957-63-7070		Address & Ph	none Hot sp
Opening hours: 11:00-18:00 (LO.17 Closed: 2nd Tuesday arking: For 50 cars TEL.0957-63- Shimabara Mizuyashik Opening hours: 11:00-17:00 (LO.16 Closed: Irregular Parking: Not available TEL.0957-62- Hotels and Inns Guest houses 1 Loging House Shimabara	7:30) -7272 (i 38 6:30) -8555 Address & Sugiyama-	Opening hours: 12:0 Closed: None Parking: For 5 cars <b>Naniwa-zu</b> Opening hours: 11:0 Closed: Irregular Parking: For 12 cars Phone Hot spring machi 510	00-14:30/18:00-23:00 TEL.0957-63-7070 UShi 00-20:00 TEL.0957-62-3330 Hotels and Inns Agriculture, Forestry & Fishery 10 Maidake Sa	Experience Facility	Address & Pf Ariake-cho Or TEL.0957-	misaki bo 558
Opening hours: 11:00-18:00 (LO.17 Closed: 2nd Tuesday arking: For 50 cars TEL:0957-63- D Shimabara Mizuyashik Opening hours: 11:00-17:00 (LO.16 Closed: Irregular Parking: Not available TEL:0957-62- Hotels and Inns Guest houses 1 Loging House Shimabara	7:30) -7272 6:30) -8555 Address & Sugiyama- TEL.095 Ta-machi 7	Opening hours: 12:0 Closed: None Parking: For 5 cars Naniwa-ZL Opening hours: 11:0 Closed: Irregular Parking: For 12 cars Phone Hot spring machi 510 57-62-2681 783	00-14:30/18:00-23:00 TEL.0957-63-7070 JShi 00-20:00 TEL.0957-62-3330 Hotels and Inns Agriculture, Forestry & Fishery	Experience Facility anso	Ariake-cho Or	misaki bo 558 68-5888 826
Opening hours: 11:00-18:00 (LO.17 Closed: 2nd Tuesday arking: For 50 cars TEL:0957-63- D Shimabara Mizuyashik Opening hours: 11:00-17:00 (LO.16 Closed: Irregular Parking: Not available TEL:0957-62- Hotels and Inns Guest houses 1 Loging House Shimabara Guest houses 2 Loging House Kazuki	7:30) -7272 (i & ) -8555 Address & Sugiyama- TEL.095 Ta-machi 7 TEL.095 Naka-mach	Opening hours: 12:0 Closed: None Parking: For 5 cars Naniwa-ZL Opening hours: 11:0 Closed: Irregular Parking: For 12 cars Phone Hot spring machi 510 57-62-2681 783 57-62-3031 hi 548	00-14:30/18:00-23:00 TEL.0957-63-7070 UShi 00-20:00 TEL.0957-62-3330 Hotels and Inns Agriculture, Forestry & Fishery 10 Maidake Sa Japanese Inns	Experience Facility anso pring Ueno-yu Shimabara	Ariake-cho Or TEL.0957- Shinyama 4-8	misaki bo 5580 • <b>68-5888</b> • <b>63-2290</b> •iri-machi 7938
Opening hours: 11:00-18:00 (LO.17 Closed: 2nd Tuesday arking: For 50 cars TEL.0957-63- D Shimabara Mizuyashik Opening hours: 11:00-17:00 (LO.16 Closed: Irregular Parking: Not available TEL.0957-62- Hotels and Inns Guest houses 1 Loging House Shimabara Guest houses 2 Loging House Kazuki Business hotels 3 Hotel & Spa Hanamizuki	7:30) -7272 (i (25) 6:30) -8555 Address & Sugiyama- TEL.095 Ta-machi 7 TEL.095 Naka-mach TEL.095 Imagawa-n	Opening hours: 12:0     Closed: None     Parking: For 5 cars     Ito Naniwa-ZL     Opening hours: 11:0     Closed: Irregular     Parking: For 12 cars     Phone   Hot spring     machin 510     57-62-2681     783     57-62-3031     ni 548     57-62-1000     nachi 930	14:30/18:00-23:00 TEL.0957-63-7070 UShi Do-20:00 TEL.0957-62-3330 Hotels and Inns Agriculture, Forestry & Fishery 10 Maidake Sa Japanese Inns 11 Shinyama Hot Sp	Experience Facility anso rring Ueno-yu Shimabara	Ariake-cho Or TEL.0957- Shinyama 4-8 TEL.0957- Shimokawash	misaki bo 5580 68-5888 63-2290 iri-machi 7938 62-4451 22
Opening hours: 11:00-18:00 (LO.17 Closed: 2nd Tuesday arking: For 50 cars TEL.0957-63- Closed: Irregular Parking: Not available TEL.0957-62- Hotels and Inns Guest houses 1 Loging House Shimabara Guest houses 2 Loging House Kazuki Business hotels 3 Hotel & Spa Hanamizuki Business hotels 4 Shimabara Station Hotel	7:30) -7272 -7272 -7272 -7272 	Opening hours: 12:0     Closed: None     Parking: For 5 cars     Io Naniwa-zL     Opening hours: 11:0     Closed: Irregular     Phone   Hot spring     machi 510     57-62-2681     783     57-62-3031     ni 548     57-62-1000     nachi 930     57-65-0666     ichi 2-7393-4	Do-14:30/18:00-23:00 TEL.0957-63-7070 JShi Do-20:00 TEL.0957-62-3330 Hotels and Inns Agriculture, Forestry & Fishery 10 Maidake Sa Japanese Inns 11 Shinyama Hot Sp 12 Guest House	Experience Facility anso rring Ueno-yu Shimabara	Ariake-cho Or TEL.0957- Shinyama 4-8 TEL.0957- Shimokawash TEL.0957- Minato-machi	misaki bo 558( 68-5888 63-2290 63-2290 62-4451 22 62-4406 1-4
Depening hours: 11:00-18:00 (LO.17 Closed: 2nd Tuesday Parking: For 50 cars TEL.0957-63- Shimabara Mizuyashik Opening hours: 11:00-17:00 (LO.16 Closed: Irregular Parking: Not available TEL.0957-62- Hotels and Inns Guest houses Loging House Shimabara Guest houses Loging House Kazuki Business hotels Hotel & Spa Hanamizuki Business hotels Shimabara Station Hotel Business hotels Business Hotel Chidori	7:30) 7:272 6:30) -8555 Address & Sugiyama- TEL.095 Ta-machi 7 TEL.095 Naka-mach TEL.095 Benten-ma TEL.095 Benten-ma Shirachim	Opening hours: 12:0 Closed: None Parking: For 5 cars <b>Naniwa-zu</b> Opening hours: 11:0 Closed: Irregular Parking: For 12 cars <b>Phone</b> Hot spring machi 510 <b>57-62-2681</b> <b>783</b> <b>57-62-3031</b> hi 548 <b>57-62-3031</b> hi 548 <b>57-62-1000</b> nachi 930 <b>57-65-0666</b> cchi 2-7393-4 <b>57-62-4845</b> omovama 1.1284.1	Do-14:30/18:00-23:00 TEL.0957-63-7070 TEL.0957-63-7070 TEL.0957-62-3330 TEL.0957-62-3330 Hotels and Inns Agriculture, Forestry & Fishery 10 Maidake Sa Japanese Inns 11 Shinyama Hot Sp 12 Guest House Japanese Inns 13 Fujinoi Inn Business hotels	Experience Fadility anso rring Ueno-yu Shimabara tel Toraya	Ariake-cho Or TEL.0957- Shinyama 4-8 TEL.0957- Shimokawash TEL.0957- Minato-machi TEL.0957- Minato-machi	misaki bo 558 68-5888 826 63-2290 iri-machi 7938 62-4451 22 62-4406 1-4 63-3332 iri-machi 45
Opening hours: 11:00-18:00 (LO.17   Closed: 2nd Tuesday   Parking: For 50 cars   TEL.0957-63-   Shimabara Mizuyashik   Opening hours: 11:00-17:00 (LO.16   Closed: Irregular   Parking: Not available TEL.0957-62-   Hotels and Inns   Guest houses   1 Loging House Shimabara   Guest houses   2 Loging House Kazuki   Business hotels   3 Hotel & Spa Hanamizuki   Business hotels   5 Business Hotel   5 Business Hotels   6 Shimabara Toyo Parkside Hotel   Hotels	7:30) -7272 -7272 -7272 	Opening hours: 12:0 Closed: None Parking: For 5 cars <b>Naniwa-zu</b> Opening hours: 11:0 Closed: Irregular Parking: For 12 cars <b>Phone</b> Hot spring machi 510 <b>57-62-2681</b> <b>783</b> <b>57-62-3031</b> hi 548 <b>57-62-3031</b> hi 548 <b>57-62-1000</b> nachi 930 <b>57-65-0666</b> cchi 2-7393-4 <b>57-62-4845</b> omovama 1.1284.1	Do-14:30/18:00-23:00 TEL.0957-63-7070 TEL.0957-63-7070 TEL.0957-62-3330 TEL.0957-62-3330 Hotels and Inns Agriculture, Forestry & Fisher 10 Maidake Sa Japanese Inns 11 Shinyama Hot Sp 12 Guest House Japanese Inns 13 Fujinoi Inn Business hotels 14 Business Hotels	Experience Fadility anso rring Ueno-yu Shimabara tel Toraya	Ariake-cho Or TEL.0957- Shinyama 4-8 TEL.0957- Shimokawash TEL.0957- Minato-machi TEL.0957- Shimokawash	misaki bo 558 68-5888 826 63-2290 1iri-machi 7938 62-4451 22 62-4406 1-4 63-3332 iri-machi 45 62-2225 38-1
Opening hours: 11:00-18:00 (LO.17   Closed: 2nd Tuesday   Parking: For 50 cars TEL0957-63-   Shimabara Mizuyashik   Opening hours: 11:00-17:00 (LO.16   Closed: Tregular   Parking: Not available TEL0957-62-   Hotels and Inns   Guest houses   Loging House Shimabara   Guest houses   Loging House Kazuki   Business hotels   Hotel & Spa Hanamizuki   Business hotels   Business hotels   Business hotels   Business hotels   Shimabara Toyo Parkside Hotel   Hotels   Parkines hotels   Business hotels   Business hotels   Shimabara Toyo Parkside Hotel   Hotel Nampuro   Business hotels	7:30) 7:272 6:30) 8:555 Address & Sugiyama- TEL.095 Ta-machi 7 TEL.095 Naka-mach TEL.095 Benten-ma TEL.095 Shirachi-m TEL.095 Nakagumi-	Opening hours: 12:0     Closed: None     Parking: For 5 cars     It Maniwa-ZL     Opening hours: 11:0     Closed: Irregular     Phone   Hotspring     machin 510     57-62-2681     783     57-62-3031     ni 548     57-62-1000     nachi 930     57-62-4845     omoyama 1-1284-1     57-63-0011     tchi 2-7331-1     JL	Do-14:30/18:00-23:00 TEL.0957-63-7070 IShi Do-20:00 TEL.0957-62-3330 Hotels and Inns Agriculture, Forestry & Fisher 10 Maidake Sa Japanese Inns 11 Shinyama Hot Sp 12 Guest House I Japanese Inns 13 Fujinoi Inn Business hotels 14 Business Hotels 14 Business Hotels 15 Inn Kaiboso Hotels	Experience Fadility anso vring Ueno-yu Shimabara tel Toraya D Shimabara	Ariake-cho Or TEL.0957- Shinyama 4-8 TEL.0957- Shimokawash TEL.0957- Minato-machi TEL.0957- Shimokawash TEL.0957- Shinminato 1- TEL.0957- Chichibuzauramar	misaki bo 558 68-5888 826 63-2290 62-4451 22 62-4451 22 62-4406 1-4 63-3332 iri-machi 45 62-2225 - 38-1 64-2000 chi tei 355253

Please see the Shimabara Tourism Bureau website for details. http://www.shimabaraonsen.com

## **OPublic transport**

	Shimabara Tetsudou	0957-62-4705		Shimabara taxi operators (in alphabetical order		
Rail	(Shimabara Station)	0001-02-4700		Ariake Taxi	0957-68-1166	
	JR Kyushu Railway Nagasaki Information Center	095-826-4336		Daiichi Koutsu Taxi	0957-62-2261	
Air	Nagasaki Airport	0957-52-5555		Hayashida Kanko Taxi	0957-63-1919	
Dura	Shimatetsu Bus (Shimabara Office)	0957-62-4707		Heisei Kanko Taxi	0957-62-2000	
Bus	Nagasaki	095-823-6155		Honda Kanko Taxi	0957-63-0073	
	Prefectural Bus	090-020-0100		Koarashi Taxi	0957-62-3177	
	Shimatetsu Ferry (Kuchinotsu Port)	0957-86-2165	th.	Shimatetsu Taxi	0957-62-6271	
High-	Ariake Ferry	riake Ferry 0957-78-2105		Rental bicycles		
speed	Kyusho Ferry	0957-62-3246		Shimabara Castle	0957-62-4766	
ferry	Kumamoto Ferry	0957-63-8008		Shimabara Station	0957-62-4705	
	Miike Shimabara Line Shimabara Port Office	0957-64-1515		Shimabara Tourism Bureau (at Shimabara Port Terminal)	0957-62-3986	

## **OAdmission** Fee List

Shimabara Castle	Admission fee: Adults: ¥550, elementary school, junior high school and senior high school students: ¥280 20% discount for a group of over 15 people Opening hours: 9:00-17:30 Parking fee: Cars: ¥330 small buses: ¥550 large buses: ¥1,100
Gamadasu Dome (Unzen Disaster Memorial Hall)	Permanent exhibition entry fee: Adults: ¥1,000, junior high school and senior high school students: ¥700, elementary school pupils: ¥500, 20% discount for a group of over 15 people Opening hours: 9:00-18:00 (Please enter before 17:00) Open every day
Shimabara Hot Spring: Yutorogi-no-yu	Admission fee: General: ¥530, elementary school pupils or younger children: ¥270, over 70 and people with disabilities: ¥320 Opening hours: 10:00-21:00 (Please enter before 20:30) Closed: Wednesdays
Shimabara City Ariake Welfare Center: Bijin-no-yu	Fee: Adults: ¥320, children: ¥150 (city residents) Adults: ¥530, children: ¥270 (non-residents) Opening hours: 10:00-21:00 Closed: Tuesdays Parking: Available
Shimeiso	Fee: Adults: ¥310, children: ¥150 Opening hours: 9:00-18:00 Open every day Parking: Please use the nearby parking lot

## **©Contact information**

Shimabara Tourism & Hospitality Section, Industry Department, Shimabara City	TEL.0957-63-1111
Shimabara Tourism Bureau	TEL.0957-62-3986
Shimabara Station Tourist Information Center	TEL.0957-63-6900
Seiryutei Tourism Exchange Center Koi-No-Oyogu-Machi	TEL.0957-64-2450



## Reverse Index

Aoi Rihatsukan ····· 21	
Ariake-no-mori Flower Park ······ 15	
Spring Water Drinking Corner ··· 12	
Onobaru Ruins Exhibition Center 16	
Pyroclastic Flow Farthest Reach Point 19	
Gamadas Dome (Mt. Unzen Volcano Museum) · · 07·19	
Sightseeing Guide Center "Otemonban"… 16	
Former Shimabara Domain Medical Herb Garden · · 16	
Ginsui ······ 14	
Kodenji Temple ····· 22	
Kotoji Temple Nirvana Statue … 21	
Gokokuji Temple ····· 22	
"Samurai Blue" Ryoma Statue … 16	
The spring at Sunshine Chuo Town … 17	
Jishoro ····· 19	
Shinozuka House (Old Samurai Houses) 06	
Shimabara Hibaruyama flower park 15-20	
Shimabara Castle 03·19	
Shimabara Mayuyama Road ····· 10	
Shimabara Yusuikan ······ 14·22	
Shimeiso 14.18	
Shirachi Lake ····· 15	
Sinwa-no-izumi······ 22	
Seiryutei ······ 14·18	

Sengen Park Outdoor Footbath ··· 12
Senbongi Observatory 15-20
Chichibugaura Park ······ 15
Torita House (Old Samurai Houses) 06
Hayamegawa & Inohara Hardware Shop 17
Hot-spring facilities without accommodation <b>12</b>
Hyotan-ike Park ······ 15
Old Samurai Houses ······· 05·20
Old Samurai Houses Waterway 05-20
Heisei-Shinzan Nature Center 08-20
Mt. Heisei Shinzan ····· 09
Honkoji Temple ····· 22
Maidake Fureai Road ······ 15
Matsudaira Collection (Shimabara Library) 20
Mayuyama Memorial Park ······· 15
Mayuyama Collapsed Site … 10-20
Mizugashira Well 18
Morishima-ya ····· 22
Moritake Shopping Street 20
Yamamoto House (Old Samurai Houses) 06
Yutorogi-no-yu ····· 12
Yutorogi Ashiyu ····· 12
Sakamoto Ryoma Nagasaki Landing Point 16

